

Dealing with Frustrations



A project of the Family Involvement Committee of the Pennsylvania Council of Chief Juvenile Probation Officers and the Juvenile Court Judges' Commission

Juvenile Justice System Enhancement Strategy

Family Name: ____

The preparation of this document was supported by sub-grants (2013/15-J-02-27488 and 2015/16/17-J-04-28369) awarded to the Pennsylvania Council of Chief Juvenile Probation Officers from the Pennsylvania Commission on Crime and Deliquency (PCCD). The awarded funds from PCCD originated with the Office of Justice Programs, U.S. Department of Justice, Office of Juvenile Justice and Delinquency Prevention. These materials are considered public domain. Points of view or opinions contained within this document are those of the author(s) and do not necessarily represent any official position, policy or view of the Pennsylvania Commission on Crime and Delinquency or the U.S. Department of Justice.

INTRODUCTION

All parents and caregivers get frustrated. We want what is best for our child, and we want to live without excessive stress or conflict. However, frustration is inevitable. Failed expectations, disappointments, anxieties, or fears may disrupt warm and supportive relationships in families. Fortunately, there is hope. We can reduce family frustration by changing the way we think about things. This workbook helps us peel back the layers of the onion and understand what is at the center of our frustration. It helps us examine how our child's behaviors "push our buttons" in a way that makes us feel, say, and do things we don't want to feel, say, or do.

G G A I To identify sources of frustration and find ways of dealing with them

TABLE OF CONTENTS

Part A: Identifying Your Frustrations

- Top three reasons why you get anxious or frustrated with your child's behavior
- Your response when your frustration level is high
- How your child responds to your frustration

Part B: Coping with Frustrations

- Possible coping mechanisms
- Selecting your best coping mechanism

Part C: Reducing Frustrations

- Three techniques to help reduce frustration
 - Focusing on the child's strengths
 - Using techniques that worked in the past
 - Understanding your child's brain development

Part D: Solutions

- Identifying how your self-talk influences your frustration
- Changing your self-talk
- Summary of the workbook

Introduction



FRUSTRATION SURVEY (PRE-ASSESSMENT)

For each statement, circle the number that best describes your experience.

A.	I/we get anxious or frustrated with my/our child's behavior				
	Never	Rarely	Sometimes	Often	Always
	1	2	3	4	5
В.	When I/we express dissatisfaction with my/our child's behavior, I am/we are pleased with the way they respond				
	Never	Rarely	Sometimes	Often	Always
	1	2	3	4	5
C.	l/we use effecti upsets me/us	ve coping mec	hanisms to calm do	wn when my/o	ur child's behavior
	Never	Rarely	Sometimes	Often	Always
	1	2	3	4	5
D.	When my/our c actually be a sig		r upsets me/us, l/we	see that their b	behavior can
	Never	Rarely	Sometimes	Often	Always
	1	2	3	4	5
E.	When my/our c calm down	hild upsets me	e/us, l/we change m	y/our thinking (self-thoughts) to
	Never	Rarely	Sometimes	Often	Always
	1	2	3	4	5



QUICK TIPS CARDS

Short-Term Coping Mechanisms	Long-Term Coping Mechanisms
Count to 20	Write in a journal
Repeat phrases: "This will pass;" "This is normal"	Exercise or engage in physical activity
Seek to understand before voicing your views	Join a support group/supportive friends
Practice deep breathing	Reduce your expectations
Know your triggers	Keep a log of what has worked in the past
Use humor (laugh at yourself)	Take better care of yourself (sleep, food, etc.)
Ask yourself if this will matter a year from now	
Other:	Other:
See strengths in your child's behavior	"This is normal adolescent behavior"
Use what has worked in the past	"My child will grow out of this"
Understand brain development	"My job is to keep my child safe"
Other:	Other:

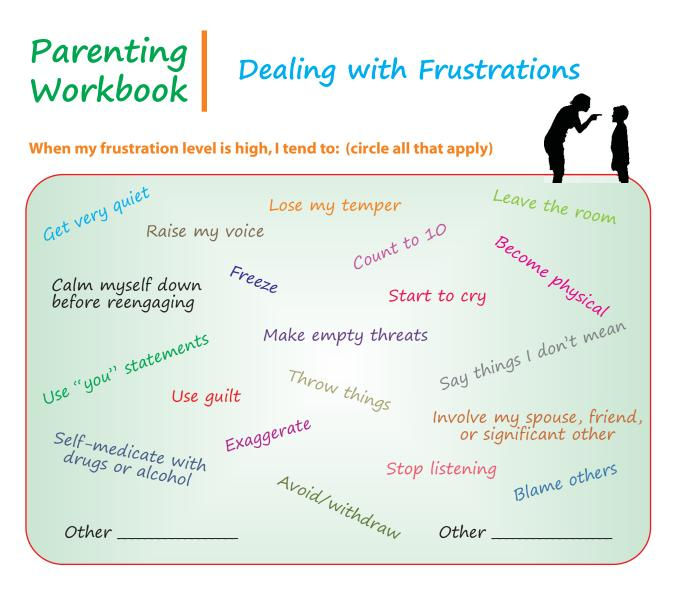
Page Intentionally Left Blank



Part A: Identifying Your Frustrations

Let's start by examining why you get frustrated. In the left-hand column are some reasons why you might get anxious or frustrated by your child's behavior. In the right-hand column, put a checkmark 🖌) beside the TOP THREE reasons for your frustration.

l get anxious or frustrated when I feel my child's behavior	Top Three
may hamper their present or future success	
may cause their own unhappiness	
may cause people to negatively judge me or them	
makes me scared for their safety	
makes me feel disrespected	
affects the family financially	
requires more time or energy than I have to deal with the situation	
makes me feel weak or powerless	
makes others feel disrespected	
makes me feel guilty about things that happened in the past	
makes me feel threatened	
Other:	



This is how my child responds to my frustrations: (circle all that apply)

Shuts down	Gets angry	Leaves the room	Goes to the gym or does something physical
Takes a time-out	Escalates	Gets physical	Complies with me
Gets quiet	Talks to a supportive friend	Breaks things	Gets defensive
Acts depressed	Says "Whatever" or "I don't care"	Acts out in anger	Apologizes
Does a quiet activity (read, music, video)	Resists what I am saying	Gets loud	Stops listening
Becomes disrespectful Accuses me of things		Threatens me or others	Gets sarcastic
Agrees in order to stop me from talking	Promises to act differently	lgnores me	Runs away
Cries Says things they don't mean		Fights back	Writes in a journal
Other		Other	

Part A: Identifying Your Frustrations

Dealing with Frustrations



Assignment: Over the course of the next week or two, keep track of what you do when you get frustrated and how your child responds to your frustration.

Frustration Response Tracking

Date	What happened?	How did I show my frustration?	How did my child respond?

Page Intentionally Left Blank

Dealing with Frustrations



Assignment Review: Look back at your assignment in part A and list any patterns you notice (e.g., "I tend to get more frustrated in the morning when I feel pressured to get to work on time" or "My child reacts in anger every time I raise my voice").

1.			
_			
2	 	 	

Coping Tools **Part B: Coping with Frustrations**



3.

Now that we have examined why we get so frustrated and how our frustration triggers a response in our child, let's look at some ways to better deal with frustration. Review the list of strategies below and put a checkmark () beside each one you think would be helpful. List other techniques that have worked for you under "Other."

STEP 1: Select Possible Coping Mechanisms

Coping Mechanisms During a Conflict	Put a checkmark if this may work for you
Count to 20	
Repeat to yourself words that relax you (e.g., "This will pass," "This is normal,""This is not life-threatening")	
Seek to understand before voicing your views	
Practice deep breathing (mindfulness)	
Know your triggers	
Use humor (laugh at yourself)	
Ask yourself if this will matter a year from now	
Other:	




STEP 1: Select Possible Coping Mechanisms (continued)

Long-Term Coping Mechanisms	Put a checkmark if this may work for you
Write in a journal about your experiences and feelings	
Exercise or engage in physical activity	
Join a support group or surround yourself with supportive friends	
Reduce your expectations	
Keep a log of what has worked in the past	
Take better care of yourself (sleep, exercise, eat nutritious food)	
Other:	

STEP 2: Select Your Best Coping Mechanisms


List your two best coping mechanisms from the lists in step 1.





Indicate whether you agree or disagree with these statements:

1. I am willing to use these two ways to cope in the next two weeks.



2. I am confident that these two ways to cope will be helpful.

Strongly Disagree	Disagree	Agree	Strongly Agree

Dealing with Frustrations



Assignment: Over the course of the next week or two, keep track of the two coping mechanisms that you decided to use. Use this chart to record the results.

Coping Mechanism Tracking

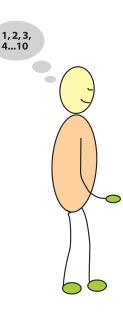
Date	What happened?	Which coping mechanism did you try?	What was the result?

Dealing with Frustrations



Assignment Review: In part A of this workbook, you reviewed why some of your child's behavior frustrates you, how you respond when you are highly frustrated, and how your child reacts to your frustration. Then, in part B, you examined some common coping techniques to deal with frustration, and you picked two that you were willing to use. Let's see how that went. List the two preferred coping techniques you selected in part B and describe what worked and didn't work.

What two coping techniques did you use and	d what did you discover?
Coping technique 1:	
What worked:	
What didn't work so well:	
Coping technique 2:	
What worked:	
What didn't work so well:	



Part C: Reducing Frustration

Reducing Frustration. There are three techniques that can help us feel less frustrated:

- 1. Recognize that youth behaviors that frustrate us can also be viewed as **strengths** which, properly channeled, can become assets in adult life.
- 2. Identify **past successes** dealing with frustration and act this way more often. Often, we only remember the times when we did not handle frustration well and we forget those times when we successfully dealt with frustration.
- Understand that a youth's brain is undergoing significant development and changes, which means that many adolescent behaviors are actually normal and to be expected.
 Understanding brain development can help us reduce our frustration.

Let's look at each of these techniques.

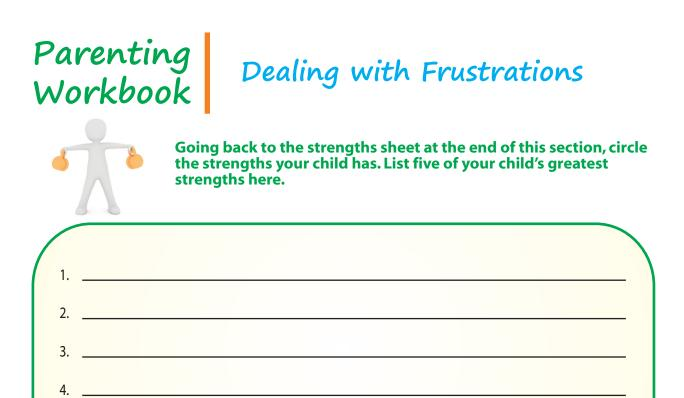


1. Strengths. Negative behaviors can actually be signs of strength. For example, stubbornness can be a strength when your child wants to get a job or get into college. Pushing back at rules can be a strength if your child is in a work or personal situation that requires "out of the box" thinking. Being argumentative can indicate that your child has good verbal skills.

Look at the sheet at the end of this section entitled Parent and Youth Strengths. Circle all the strengths you have and fill in the table below entitled "My Strengths." An example is provided.

My Strengths (Example)			
My top five strengths	How might this strength help me deal with my frustrations as a parent?		
1. Respectful	If I treat my child with respect, he is more likely going to treat me with respect. This will keep the conflict from getting out of control.		
2. Good teacher	l can use my teaching skills to help teach him how to stay out of trouble.		
3. Fun-loving This helps me keep things light and not so serious all the time.			
4. Honest	I think he appreciates an honest answer even if he doesn't like hearing it. He is more likely to listen to me if I am honest.		
5. Persistent	I know that if I keep trying and don't give up, my efforts will be successful.		

My Strengths		
My top five strengths	How might this strength help me deal with my frustrations as a parent?	
1.		
2.		
3.		
4.		
5.		



List three of your child's behaviors that make you feel frustrated. Indicate what strength might be associated with each behavior.

	1 a.	I feel frustrated when my child	
	1 b.	A possible strength behind this behavior is	
2a.	l fee	I frustrated when my child	
2b.	А ро	ssible strength behind this behavior is	
	3 a.	I feel frustrated when my child	
	3b.	A possible strength behind this behavior is	

4.

5. _





2. Past Successes. As caregivers, we experience times when we feel confident and competent and other times when we feel the opposite. We have done many things right as a caregiver. Focusing on past successes can help us identify those things we said or did that could be repeated.

Here are a few examples of successful ways you may have handled frustrations with your child in the past. Add other examples to the list.

Put myself in my child's shoes	Gave myself a few minutes to collect my thoughts
Remembered that I did some of the same things as a child and I turned out fine	Asked another adult to support me
Did not take the behavior personally	Waited for the right moment to discuss the issue
Calmly discussed the behavior	Distracted myself until my emotions settled down
Held my ground and did not cave in	Other:
Effectively asserted my authority as a parent	Other:
Agreed to change the rule when it made sense to do so	Other:

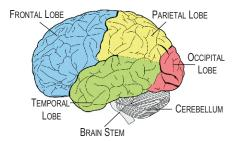
List two times when you handled your frustration well. What was it about how you handled each situation that led to this success?

I was very frustrated when	, but I handled it well by
doing/saying	The strategy I
used was successful because	

I was very frustrated when	, but I handled it well by
doing/saying	The strategy I
used was successful because	

I want to continue (or increase) my use of these two methods for dealing with frustrations:





3. Brain Science. Some of your child's behavior can be explained by understanding what is happening in their body, in particular, in their brain. Read the following information on brain science and answer the question below.

Adolescent behavior is influenced by physical changes in the body, including in the brain. Science indicates that the adolescent brain is busy building links between different regions of the brain, such as the frontal lobes, where reasoning occurs. The "pleasure center," where rewards are felt, are "ramped up," resulting in a tendency to seek pleasure, act impulsively, and pursue new experiences, including risky behaviors. Adolescents become more socially fixated; their social life becomes extremely important. And, they experience more emotional intensity: it is more likely that they will erupt emotionally, and it can take 20 minutes for their brain to "settle down." During that time, it is difficult for them to have a calm conversation. We can help by giving them time to cool down, not provoking or overreacting, and being empathetic.

What is one thought you have about your child's frustrating behavior or your response to that behavior after reading about brain development?



Now that you have a better understanding about how your child's brain is developing-which explains what comes naturally to them and what is difficult for them-indicate whether you agree or disagree with these statements:

1.	I have control over	my child's behavio	r.
Strongly Disagree	Disagree	Agree	Strongly Agree

2. I have influence over my child's behavior.

2.11		my child's benav	
Strongly Disagree	Disagree	Agree	Strongly Agree

Dealing with Frustrations



Assignment: Over the course of the next week or two, use this chart to keep track of how well the three techniques to reduce frustration (focus on strengths, learn from past successes, and remember brain science) worked for you.

Frustration Reduction Technique Tracking

Date	What happened?	Which technique did you use (focus on strengths, past successes, or brain science?)	What was the result?

Dealing with Frustrations

Parent and Youth Strengths



- Manage stress in healthy ways
- Laid back/calm
- Respectful
- Assertive
- Good communicator
- Patient
- Organized
- Protective of my kids
- Allow disagreement
- Flexible
- Hard-working
- Creative
- Take responsibility for actions
- Good problem solver
- Not afraid to be unpopular by doing the right thing
- Fun-loving
- Willing to admit when wrong
- Clear thinker/analytical
- Calm in an emergency
- Passionate
- Good teacher
- Manage family's money well
- Give affection
- Empathetic
- Set limits with my child
- Active and involved
- Ask for help when needed
- Optimistic/positive
- Honest
- In touch with feelings
- Open to do new things
- Take care of self
- Willing to sacrifice for others
- Attend all my kid's events
- Motivated/driven
- Responsible
- Have healthy boundaries
- Trust others
- Passionate and curious-zest for life
- Persistent (grit)
- Confident
- Other_____
- Other _____

Youth Strengths

- Manage stress in healthy ways
- Laid back/calm
- Respectful
- Assertive
- Good communicator
- Patient
- Organized
- Protective of family and friends (loyal)
- Comfortable with disagreement
- Flexible
- Hard-working
- Creative
- Take responsibility for actions
- Good problem solver
- Not afraid to be unpopular by doing the right thing
- Fun-loving
- Willing to admit when wrong
- Clear thinker/analytical
- Calm in an emergency
- Passionate
- Good student
- Manage possessions well
- Give affection
- Empathetic
- Picks good friends
- Active and involved
- Asks for help when needed
- Optimistic/positive
- Honest
- In touch with feelings
- Open to doing new things
- Takes care of self
- Willing to sacrifice for others
- Expresses gratitude
- Motivated/driven
- Responsible
- Has healthy boundaries
- Trusts others
- Passionate and curious-zest for life
- Persistent (grit)
- Confident
- Other_____
- Other_____

Dealing with Frustrations



Assignment Review: In looking back at the past week or two, think about any patterns you noticed. Which frustration reduction technique worked best? Why?

Check the frustration reduction technique you used that worked best for you:

Focusing on strengths	
Using what worked in the past	
Using brain science to better understand my child's behavior	

Why did this frustration reduction technique work best?



Part D: Solutions

It is probably safe to say that no one has complete control over anyone, especially after they become a toddler, nor would we want complete control over another person. Youth must experience some independence if they are going to learn how to act responsibly. Mistakes will happen; we learn from those mistakes. At the same time, youth need structure and boundaries because they are at risk of engaging in behavior that could harm themselves or others. Fortunately, we do have influence over our child's behavior, just not complete control. In part D, we are going to discuss how we can both take care of ourselves when our child is maturing but making bad choices along the way and how we can help our child learn from those choices.

Thinking about your responses to frustration. Look at your answers on page 2 of part A, where you listed how you respond when you get highly frustrated. List the top three things that you tend to do when your frustration level is high.


1.	
2.	
3.	
з.	

Now, respond to the following two statements. Keep in mind what you have learned, including that behaviors that frustrate us can sometimes be signs of youth strengths and that reckless or noncompliant youth behavior may actually be normal adolescent behavior, given how their brains are developing.

Strongly Disagree Disagree Agree Strongly Agree

1. I feel satisfied with my response when I am highly frustrated.

2. I am satisfied with how my child responds to me when I am highly frustrated.





Identifying Your Thoughts. Few of us can "strongly agree" with either of the statements "I feel satisfied with my response when I am highly frustrated" and "I am satisfied with how my child responds when I am highly frustrated." We want to learn some ways we can "strongly agree" more often. We are going to do that by thinking about our thinking.

All of us have thoughts that occur just before we feel or act. Sometimes our thoughts about our child's behavior may lead to increased (or decreased) frustration. For example, sometimes we make assumptions. Sometimes we don't understand what is behind the behavior. Sometimes we forget that we were once youth who made irresponsible decisions but we turned out OK. These thoughts often flash through our mind so quickly that we are not aware of them, but with a little effort we can recall them.

Write about two times in the last month when you felt frustrated with your child's behavior.

1		
2		
	Example: My daughter did not come home on time even though I told her that if she didn't it would make me late for work.	

For one of these times, list one or more things you said to yourself that added to the frustration.

a. _____

Reframing Your Thoughts. When we reframe our thinking, we can be more calm and helpful during conflict. Consider the following example:

Situation: Cherise did not return home by curfew one night. You reminded her of the house rule you both agreed to. She promised that she would be home on time the next time she went out. However, once again, she was two hours late.

Parent/Caregiver Thoughts: "Cherise is taking advantage of me. She is doing things she should not be doing. I am so sick and tired of her acting this way. I am going to let her have it."

Result: A significant verbal altercation occurred. Cherise stormed out of the house and said she is not going to follow any rules and there is nothing you can do about it.

Alternative Thoughts: "I am worried about Cherise. I fear she may be doing things she should not be doing, but I don't really know that. Also, she may be acting like a normal adolescent, but I need to find a way to help her get her behavior under control. I can use this as a teaching opportunity. I can't control her behavior; I can only influence her behavior. I am going to calmly discuss this with her and find out why she is struggling with the rule we agreed to. If I remain calm, I am confident we can work this out."

Likely Result: A calm discussion would follow during which you would provide a reasonable consequence and/or discover why Cherise is finding it difficult to follow the curfew rule.

Thinking back to your child's recent frustrating behavior, fill out the worksheet on the next page. List the thoughts you had or might have had that would likely have led to a negative outcome. Then, list as many alternative thoughts you can think of that might have led to a reduced level of frustration and a more positive outcome.



Describe the situation that caused you frustration:		
Thoughts that may have increased your frustration	Alternative thoughts that could have decreased your frustration	
1.	a.	
2.	b.	
3.	с.	
4.	d.	
5.	e.	

Circle the letter next to the two alternative thoughts that you think might work best for you the next time your child breaks the rules or frustrates you. Then, respond to these two statements:

1. I feel willing to use these two alternative thoughts in the next two weeks.

\langle	Strongly Disagree	Disagree	Agree	Strongly Agree
	2. I am confident t	hat these two alte	rnative thoughts	will be helpful.
\langle	Strongly Disagree	Disagree	Agree	Strongly Agree

Dealing with Frustrations



Assignment. It is time to put alternative thinking into practice. It may seem somewhat easy to do this when working quietly by yourself with a workbook. But, in real life, things can get heated and emotional. When that happens, it will be important for you to take a couple minutes to gather your thoughts.

In the next week, practice using alternative thoughts at least twice when your child frustrates you. After each incident, write what went well and what did not go so well.

Incident 1

Describe the situation that caused you frustration:						
Thoughts that increased your frustration	Alternative thoughts that decreased your					
1.	frustration a.					
2.	b.					
3.	с.					
4.	d.					
5.	e.					

What worked?

What didn't work so well? _____



Incident 2

Describe the situation that caused you frustration:					
Thoughts that increased your frustration	Alternative thoughts that decreased your frustration				
1.	a.				
2.	b.				
3.	с.				
4.	d.				
5.	e.				

What worked?

What didn't work so well? _____



Congratulations, you have completed the Dealing with Frustrations workbook. To help you remember the key lessons you learned, complete the statements below.

Strengths. Sometimes, the things that frustrate me about my child are actually strengths. My child's strengths are:

Coping mechanisms. My preferred coping mechanisms when I get frustrated are:

Past successes. Things that I have done in the past that worked to lessen my frustration are:

Alternative thoughts. My alternative thoughts when frustration is high are:



FRUSTRATION SURVEY (POST-ASSESSMENT)

For each statement, circle the number that best describes your experience.

Α.	l/we get anxiou	I/we get anxious or frustrated with my/our child's behavior					
	Never 1	Rarely 2	Sometimes 3	Often 4	Always 5		
В.	When I/we express dissatisfaction with my/our child's behavior, I/we are pleased with the way they respond						
	Never 1	Rarely 2	Sometimes 3	Often 4	Always 5		
C.	l/we use effective coping mechanisms to calm down when my/our child's behaviou upsets me/us						
	Never 1	Rarely 2	Sometimes 3	Often 4	Always 5		
D.	When my/our child's behavior upsets me/us, I/we see that their behavior can actually be a sign of strength						
	Never 1	Rarely 2	Sometimes 3	Often 4	Always 5		
E.	When my/our child upsets me/us, I/we change my/our thinking (self-thoughts) to calm down						
	Never 1	Rarely 2	Sometimes 3	Often 4	Always 5		
F.	I feel my/our skills in dealing with frustrations with my/our child's behavior have improved						
	Strongly Disagr	ree Disagre	ee Agree S	Strongly Agree			
Comments:							