RESEARCH BRIEF



Published February 2023

The Pennsylvania Juvenile Justice Recidivism Report: Juveniles Closed 2007-2019

INTRODUCTION

Since 2011, the Juvenile Court Judges' Commission (JCJC) has undertaken the task of monitoring the annual statewide recidivism rates of juveniles who were closed for services from a Pennsylvania juvenile probation department. These studies establish an ongoing, consistent recidivism rate to examine the impact of the Pennsylvania Juvenile Justice System Enhancement Strategy (JJSES). This *Research in Brief* highlights the major findings in *The Pennsylvania Juvenile Justice Recidivism Report: Juveniles Closed 2007-2019*, which the JCJC released in January 2023. The full report is available on the JCJC website at www.jcjc.pa.gov.

Data for this project was compiled from the JCJC's Pennsylvania Juvenile Case Management System (PaJCMS) and the Administrative Office of Pennsylvania Court's (AOPC) Common Pleas Case Management System (CPCMS).

RECIDIVISM DEFINITION

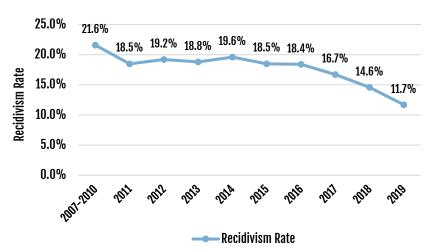
A subsequent
delinquency adjudication
in juvenile court or
conviction in criminal
court for either a
misdemeanor or felony
offense within two years
of case closure.

STATE- AND COUNTY-LEVEL RECIDIVISM PATTERNS

The recidivism rate for juveniles closed in 2019 was 11.7%, the lowest since the JCJC began tracking recidivism. This rate continues the trend of "post-JJSES initiation" rates being below the "pre-JJSES initiation" rate (21.6% for the years 2007-2010).

Note: The COVID-19 pandemic may have contributed to 2018 and 2019's low recidivism rates. However, rates were trending down prior to the onset of the pandemic.

Recidivism Rate for Juveniles Closed, 2007-2019



- The statewide recidivism rate decreased 25.9% between the pre-JJSES and the post-JJSES initiation periods. Furthermore, 75% of counties (n=50) had a recidivism rate in the post-JJSES initiation era (2011-2019) below their rate in the pre-JJSES era (2007-2010). Among these 50 counties, the mean percentage decrease in recidivism rates was 21.7%, and the median percentage decrease was 20.4%.
- The statewide recidivism rate decreased 15.3% between the earlier (2011-2014) and later (2015-2019) post-JJSES initiation periods. Furthermore, 66% (n=44) of counties had a recidivism rate for the years 2015-2019 below their rate for 2011-2014. Among these 44 counties, the mean percentage decrease in recidivism rates was 21.6%, and the median percentage decrease was 22.5%.

SERIOUS, VIOLENT, AND/OR CHRONIC OFFENDER

DEFINITIONS

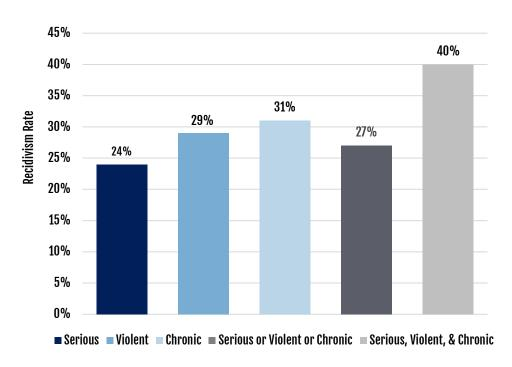
Serious Offender: A juvenile who has been adjudicated delinquent in juvenile court at any point in his or her juvenile offending history for one of the following offenses: burglary, theft (felonies only), arson, drug trafficking (manufacture/deliver/possession with intent to deliver), and extortion (theft by extortion).

Violent Offender: A juvenile who has been adjudicated delinquent in juvenile court at any point in his or her juvenile offending history for one of the following offenses: homicide or non-negligent manslaughter, rape, robbery, aggravated assault, kidnapping, and select firearm/weapon offenses.

Chronic Offender: A juvenile who has four or more previous written allegations for separate incidents that occurred prior to the date of the juvenile's case closure.

Since the completion of the first recidivism study, the JCJC has presented data on the relationship between Serious, Violent, and/or Chronic offending and recidivism. Juveniles who closed in 2019 and met the criteria for being Serious, Violent, and Chronic (SVC) recidivated at a higher rate than those who only met the less restrictive criteria of being Serious, or Violent, or Chronic offenders (40% vs. 27%). These findings are consistent with those of previous cohorts of juveniles closed.

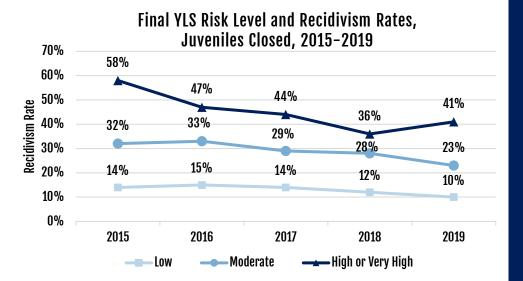
Serious, Violent, and/or Chronic Youth and Recidivism, Juveniles Closed, 2019



YOUTH LEVEL OF SERVICE/CASE MANAGEMENT INVENTORY™ (YLS)

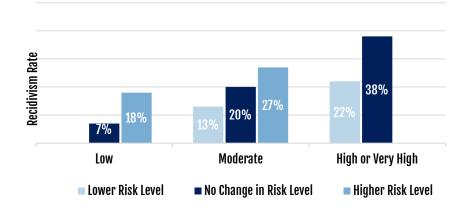
A fundamental step in recidivism reduction is the use of a research-based risk assessment tool to measure a youth's risks and needs. This information can then be used to determine appropriate levels of supervision, establish case-specific goals, and better allocate resources in order to achieve effective outcomes. The YLS has been chosen as the risk assessment tool to be used in Pennsylvania's juvenile justice system.

• Consistent with past years, juveniles closed in 2019 who were assessed as high or very high risk were much more likely to re-offend than moderate risk youth, who, in turn, were much more likely to re-offend than low risk youth (41% vs. 23% vs. 10%).



As the chart below reflects, change in the risk level of youth from initial to final YLS assessment is correlated with recidivism.

Change in YLS Risk Level and Recidivism by Risk Level of First YLS Assessment, Juveniles Closed, 2019



YLS Domains

- 1. Prior and Current Offenses
- 2. Family Circumstances/ Parenting
- 3. Education / Employment
- 4. Peer Relations
- 5. Substance Abuse
- 6. Leisure / Recreation
- 7. Personality / Behavior
- 8. Attitudes / Orientation



Research Brief The Pennsylvania Juvenile Justice Recidivism Report: Juveniles Closed 2007 – 2019

February 2023

Juvenile Court Judges' Commission 601 Commonwealth Ave, Suite 4600 P.O. Box 62425 Harrisburg, PA 17106-2425 717.787.6910 www.jcjc.pa.gov