Pennsylvania School-Related Allegations: School Year 2022-2023

SY 22-23

Data reflects the most serious charge of allegations (n=21,911) received from August 1, 2022 through July 31, 2023.

Allegation TRENDS 15,205 6,706 5,455 12,201 School-Related **NCREASE**

SY 22-23

KNIFE Most **School-Related Allegations** 53% Involved a

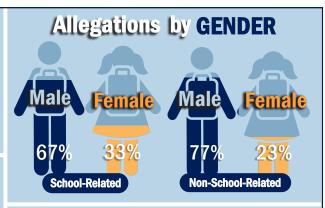


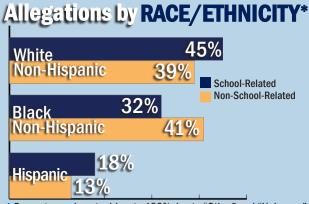
SY 21-22

FIRST-TIME Offenders NON-SCHOOL-RELATED

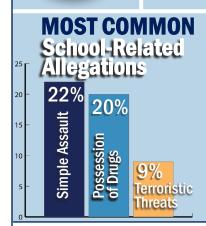
SY 21-22








* Percentages do not add up to 100% due to "Other" and "Unknown"









The Juvenile Court Judges' Commission (JCJC) defines school-related as occurring in the school setting, including in the school, on school grounds, in school vehicles, at a designated bus stop, or at any activity sponsored, supervised, or sanctioned by the school. Failure to Comply charges are not considered to be school-related. Please note that the data reflects delinquency allegations received by a juvenile probation department. Therefore, the data does not include youth cited for summary offenses. It also does not include direct filed youth or youth older than 17 at the time of the offense due to juvenile court jurisdiction criteria. The school-related status of the charge was unknown for 106 allegations, which were excluded from the analysis.

